



President Jon Pellant, W1JP VP Jim Nelson, W4AII Secretary Herman Hoffman, WA9LFQ Treasurer Bob McAlister, KN4RKE

Englewood Florida

www.earsradioclub.org
Facebook: Englewood Amateur Radio Society



Supporting and Practicing Ham Radio in Englewood

March 2021

MEETING REPORTS AND NOTES

NEXT MEETING:

The next meeting will be: Tuesday, April 13th at the COC in Englewood, unless otherwise notified. Check the FB page, and groups.io for last minute updates

CLUB NEWS

ENGLEWOOD AMATEUR RADIO SOCIETY March Minutes:

Open the meeting with the Pledge of Allegiance. (19:08) Led by Jon Pellant

Secretary's January Minutes Report Accepted— Motion to accept by Steve Frogett 2nd by Bob McAllister, as submitted by H. Hoffman, Secretary

Treasurer's Report Accepted – Motion by Steve Frogget, 2nd by Doug Frasier., several Dues deposits/Balance on March 09, \$5,308.41. Check for Secretary. H Hoffman P.O. Box Rent \$ 134.00 Year of 2021 thru Feb. 2022. Submitted by Bob Mcalister. Motion for acceptance of report by Jon Pellant, 2cnd by H. Hoffman

Correspondence: None to report. H Hoffman, Secretary, however, will pick up mail pick again before next meeting on 4/13/2021 unless requested.

Members Present: Jon Pellant W1JP/ President, Jim Nelson W4AII /Vice President, Robert McAlister KN4RKE/Treasurer, Herman Hoffman WA9LFQ Secretary, Matthew Henry K4VEM/Trustee, Jon Blincoe N1COC/Trustee, Jim Grimes KD8OCW, Dave Young KM4LKC, Steve Frogget KN4NFX, Kenneth Blackshaw W1NQT, John Hodgdon KN4PDQ, Pam Eggleton K1UEG, Jim Reske NB3P, and Tom Chance K9XV

Meeting VIA Google MEET Courtesy of Jon Pellant/President with 14 Hams on board, thank you all. This was a dual meeting via F to F at COC with Jon Pellant, Jon Blincoe, and Jim Nelson a connection of the 11 others via Meet.

COMMITTEE REPORTS:

Sunshine –Nothing to report this month.

ARES – (Formerly RACES) – Tom Chance fielded discussion regarding concerning AR33 conversion. Ball Field repeater site is being re-engineered by the Charlotte County to accommodate Verizon's placement of cellular antenna farm. Currently our VHF Antenna is not located on the East side of the tower. Perhaps moving to that location would be better. Suggestions regarding other changes, adds. and moves affecting EARS should be directed via Tom Chance. Also, there may be a issue with the K8ONV repeater and its requirement of a 600 KHZ RX/TX Frequency Spacing. These suggestions must be submitted so that the Combiner can be ordered by the County. Manufacturer is Sinclair.

Minutes continued.....

April 24th Emergency Drill with HF Testing and advanced Winlink applications. CARRS has Group IO Page; CARRS-FL.groups.IO

Publicity – Past month none but will "Training & Testing" will be placed this month.

DX – Band conditions are tough again. Propagation extremely poor.

Training & Testing – Discussion regarding
Training for CERT Members. Current
training curriculum subjects are Radio License Q&A & Ham Radio Operations.
Was held at the Beach Complex, Port
Charlotte. Next 3 weekends scheduled.
Membership possibilities?

Technology – Bob Mcallister; EARS Website and Facebook Page are operating and stable. Thanks Bob, your efforts on behalf of EARS are yielding real results.

Ham-Fests -EVENTS-

April 24th Emergency Drill with HF start at 10AM ending 1 PM. Thank you, Doug Frasier and Jim Nelson for your efforts to get emergency communications into the mainstream of Ham Radio activities again. Also, Duwain Hunt and Tom Chance moving EARS plus the other neighboring ham clubs like EARS in size and scope to take on new and existing technology.

Repeater – See ARES

NEW & OLD BUSINESS-Need volunteers/ organization April Picnic

ADJOURNMENT called by Bob McAlister, 2cnd by John Hodgdon at 20:22

Presentation by Bob McAllister, HOME BREW Hex Beam. See last page.

Some parts and info available at www.hex-beam.com

2 Meter Chat Net:

The club conducts a two meter chat net every Tuesday evening on K8ONV, 146.865 136.5HZ tone, -600 transmit. On Tuesdays that the club holds its meeting, no net.

3/2/2021

Hi All - Here are my notes from this evening's k8onv net. Nice to hear so many stations including Greg on Nantucket, via Echolink. 73's - Ken

- 1. k8zzu Jim brought qsl from Azerbaijan to breakfast.
- 2. w8jjv Duwain Murdock -
- 3. w4aii meeting next Tuesday -
- 4. kn4jen Alan bank of the Myakka Red Sox won! Sunshine net control. Hamfest CARS this weekend.
- 5. kn4nfx Steve in the backyard Rotonda West.
- 6. ke5odr Doug Placida Tringali innoculation site tomorrow. Tomorrow night CCFLARES net.
- 7. ka8pba Jim -
- 8. wb8wnf Walt Englewood 2nd shot! Stuffed peppers.
- 9. k1uh Greg Nantucket 40-50 mph winds from the north.
- 10. k2gqg John missing breakfast next week. Alligator eating a football at Myakka!
- 11. kn4rke Bob Google meet meeting next Tuesday.
- 12. km4lkc Doug late April 2nd phase emergency comm exercise East Charlotte County.

Check for NCS next week.

EARS meetings are held every second Tuesday of the month at 7 PM at Englewood Chamber of Commerce, or virtually on N4EAR.

EARS members and friends meet every week on Tuesdays at 8 AM at Maria's on Indiana in Englewood.

Information on EARS can be found at QRZ.com at

N4EAR, or on website <u>earstadioclub.org</u>, or <u>ears.group.io</u>. Closed net at 7:25 pm and the repeater is back to its normal open operation.

3/16/2021 2mtr Chat net

This is W1NQT for the EARS K8ONV Net. I will now take checkins. We got our 2nd shots yesterday!

- 1. kn4phq John Painting the house. One Covid 19 shot. Extra Monitor.
- 2. k1ueg Pam Echolink no? nice signal.
- 3. w4aii Jim CERT class. Needs PC donation.
- 4. kn4nfx Steve Rotonda West ke5odr's antenna.
- 5. ke5odr Doug -
- 6. kh2op Charlie Overcast and foggy in Mo. 2nd shot!
- 7. k2gqg John Breakfast 2nd eye is doing well! Venice Rookery. Alligators in great numbers.
- 8. kn4jen Allen Banks of the Myakka. Echolink advice. Dentist visit not so great! :-(
- 9. wO0S Chip First timer! Lake of the Ozarks in Mo.
- 10. W8JJV- Duwain FT8 and Winlink
- 11. kn4rke Bob Breakfast
- 12. k3cf Cliff So. Gulf Cove
- 13. ka8pba Jim

Check for NCS next week.

EARS meetings are held every second Tuesday of the month at 7 PM at Englewood Chamber of Commerce, or virtually on N4EAR.

EARS members and friends meet every week on Tuesdays at 8 AM at Maria's on Indiana in Englewood. Information on EARS can be found at QRZ.com at N4EAR, or on website <u>earstadioclub.org</u>, or <u>ears.group.io</u>. Closed net at 7:28 pm and the repeater is back to its normal open operation.

73's - Ken

Have you joined the EARS Groups.IO email messaging system? It's a great way to keep current about what's going on in the EAR's Radio Club.

It's Time to Renew Your EARS 2021 Dues!

Until I get it figured out differently, we only have two ways of paying dues. Mail in the form with a check, or pay at a meeting. Hopefully we will be able to have face to face meetings again soon, but in the meantime, please consider mailing your dues for 2021 in. The last sheet of this newsletter is a membership form. Dues are \$15.00 per year, single member and \$18.50 for a family membership. Please take time to submit your dues as soon as you can. Thank you!



CURRENT EARS MEMBERSHIP LIST

If your call sign is not on this list, you are not yet a paid up member of EARS for 2021!

K1UGE
K2GQG
K4KUO
KC3F
KC4WJ
KD2AQR
KD8OCW
KE4VEM
KF4KDI
KD4EDG
KM4LKC
KN4ITK

If you are not on the list, please consider renewing your membership for 2021! The more Amateur Radio Operators we have, the better the club will be.

KN4LFC the club will be KN4PHQ

If you have paid and I missed your call, please

NB3P
W1JP

let me know

W1NQT W2YJ W4AII W4VV W8JJV WA9LFQ

W1NPR

KN4RKE, Treasurer.



FROM THE EDITOR'S DESK

<u>CUT OFF FOR EARS SUBMISSIONS</u>: 18TH of each month Please, no articles of a political, religious, controversial or argumentative nature. The Club reserves the right to accept, edit, or reject any submission.. Bob McAlister KN4RKE Phone: 941-416-2516 (cell) 941-474-4190 (Home) E-Mail: bob.mcalister@outlook.com Please use the email shown..







Englewood Amateur Radio Sociey

	1		ARRL MBR
First Name	Last Name	Call Sign	License Class
Address		City	Zip Code
Local Phone	Mobile Phone	Email Address	
Secondary Address		Secondary City	ST Zip
Sponso	·		

Please check Activity Interests:

Field Day	Technical
Contesting	Computers
RFI/TVI	Packet
VE Testing	Publicity
Training	Special Events

Yearly Membership Dues \$15

Family Membership Dues \$18.50

Bring form and Check to Meeting, or mail form and check to:

E.A.R.S. P.O. Box 572

Englewood, FL. 34295



What got me interested in building a hex beam was this year's Winter field Day

Jon, W1JP brought his hex beam to run 20 meters contacts for the contest.

I was impressed at the "portability" and light weight of the antenna, and decided to try making one for myself. When the antenna was connected to the transceiver, it seemed to work really well, considering it was only about 10 feet off the ground. There are several versions of the hex beam out there, and depending on the number of antenna elements you get the cost ranges from about \$400 to \$800 dollars



All the information you will need to make a hex beam is located at:

www.hex-beam.com

Build your own Hexagonal Beam

ALLE VALLE CHALLEY MEM TA LIE AND ALLEY ALLEY ALER CLOSE CONTROL OF

The site has complete information for building the antenna





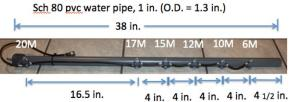
I started out by printing the complete parts list. The list provided suppliers names/websites for the various parts. Except for some minor hardware pieces, I ordered the parts from the suggested suppliers. The most expensive "parts" were the aluminum base plate, the fiberglass tubes and the wire/dacron rope used for the director/reflector sections of the beam elements. A template was linked on the site that simplified the cutting and drilling needed for the base plate. I cut it to shape with a jig saw with a metal cutting blade



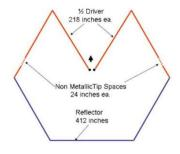
My jig sawed base plate. Not yet drilled in this photo.



Center post specs

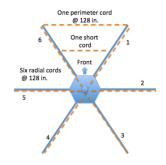


Next I assembled the center post. I was a little apprehensive because I had to make short "interconnecting links" out of \underline{rg} 58 to feed each antenna wire. The commercial versions have an internal scheme and nothing shows on the outside except the terminals where the wires connect.



Next, I assembled the antenna wire sets. So far I have only built the 20, 15, and 10 meter sets. Included on the web site is a chart that gives the dimensions for the directors, reflector, and spacers. The 20 meter 16 AWG <u>pvc</u> covered braided wire sketch is shown. The wire cost me 27 cents a foot. About \$77 for all the wire needed for the 6 bands.

I used a <u>dacron</u> 1/8 inch rope to make the spacers



Perhaps the easiest part of the project was fabricating the spreader cords. 7 cords 128 inches long (including the "s" hooks on each end) and one shorter cord, about 90 inches. I pre-streched the dacron cord when I made the measurements to cut.

I assembled the antenna and used a <u>nano vna</u> to check for resonance and SWR. All three bands were resonant, with a range of about 1.3 to 1.7 to 1 SWR across the bands. I plan on doing some field strength measurements to get an idea of the directivity and front to back ratios of the antenna.





